### **Food waste digestion**

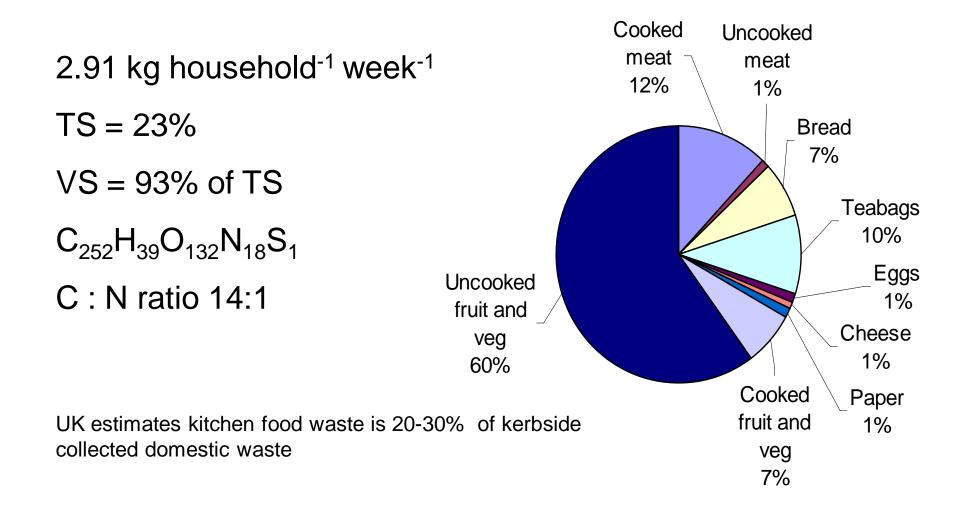
Charles Banks University of Southampton

#### Why separate domestic food waste?

- Food waste between 20 30% of kerbside collected material
- Removes wet and putrescible waste and makes recycling of dry wastes easier
- Reduces vermin and smell problems
- Biofertiliser is free of contaminants and can be applied to agricultural land
- Keeps the process simple



#### **Composition of collected kitchen waste**





#### Optimisation of anaerobic digestion for food waste and mechanically recovered BMW

#### Background

- Part of a larger study to evaluate the co-digestion of organic biodegradable fractions of MSW with a range of commercial and industrial wastes
- MSW waste streams chosen for the study were: were source-segregated food waste (ssFW) and postcollection mechanically-sorted biodegradable municipal waste (msBMW)
- Presentation looks at the performance of these two substrates in both batch and semi-continuous digestion trials

#### **Objectives**

- To derive data on energy yield
- To assess the digestate for stability and potentially toxic elements
- From chemical and calorimetric analysis of the wastes to determine the energy conversion efficiency of the digestion process

#### Methodology

- Representative samples of both waste streams taken
- Further particle size reduction of the food waste stream
- All digesters used were of a CSTR design and had working volumes of 1.4, 4, 35 and 75 litres.
- Operation was at 35 °C, continuous gas flow measurement, daily feeding for semi-continuous operation





#### **1.4-litre batch fed digesters**



#### **75-litre digesters**

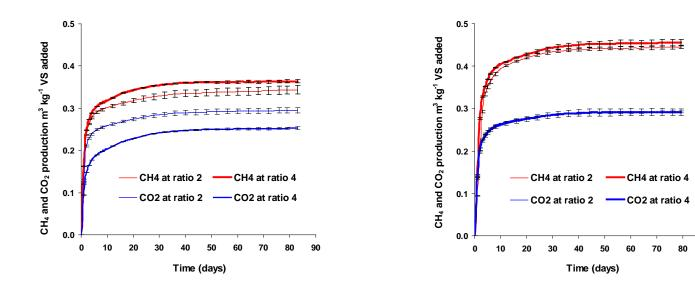


#### Waste characteristics

	Food waste	BMW
pH (1:5)	$4.71 \pm 0.01$	6.39 ± 0.01
TS (% wet weight (WW))	23.74 ± 0.08	52.83 ± 0.63
VS (% WW)	21.71 ± 0.09	33.55 ± 0.63
VS (% of TS)	91.44 ± 0.39	63.52 ± 1.89
Total Organic Carbon (TOC) (% of TS)	47.6 ± 0.5	34.8 ± 1.1
Total Kjeldahl Nitrogen (TKN) (% of TS)	3.42 ± 0.04	1.39 ± 0.08
TOC / TKN	13.9 ± 0.2	25.0 ± 1.6
Biodegradable C / TKN	13.6 ± 0.2	19.1 ± 1.6
Calorific value (CV) (kJ g <sup>-1</sup> TS)	20.7 ± 0.2	13.9 ± 0.2

#### **Biochemical methane potential tests**

Tests conducted in triplicate with positive controls. Mechanically sorted BMW =  $0.364 \text{ m}^3 \text{ CH}_4 \text{ kg}^{-1} \text{ VS}_{added}$ Food waste =  $0.456 \text{ m}^3 \text{ CH}_4 \text{ kg}^{-1} \text{ VS}_{added}$ 



Mechanically-sorted BMW

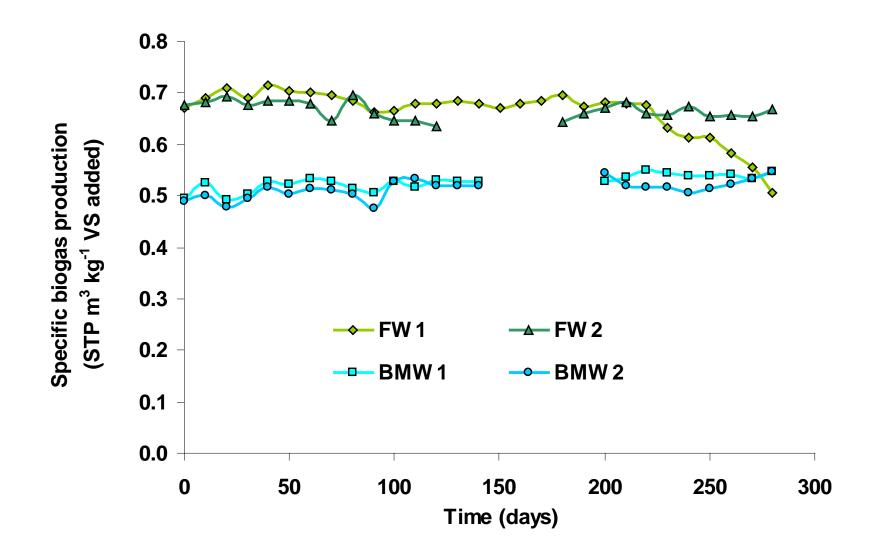
Source-segregated food waste

90

#### **35-litre semi-continuous trial**

- Used both waste streams
- Daily feeding at an organic loading rate of 2.0 g VS l<sup>-1</sup> d<sup>-1</sup>
- Experiment ran for 284 days
- Some data interruptions as digestate removed as inoculum for other experiments, removal compensed for by volume proportional feed
- Digesters operated to give a solids retention time of 30 days by solids liquid separation and liquor return

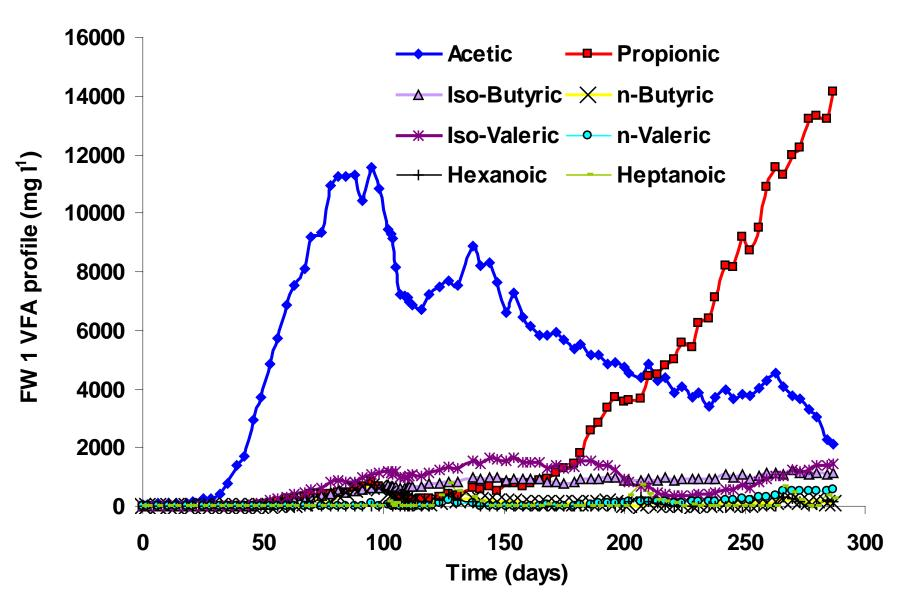
#### **35-litre semi-continuous trial**



#### **35-litre summary results**

- BMW
  - Specific biogas potential 0.529 m<sup>3</sup> kg<sup>-1</sup> VS<sub>added</sub>
  - Specific methane potential 0.304 m<sup>3</sup> CH<sub>4</sub> kg<sup>-1</sup> VS<sub>added</sub>
  - Specific methane potential 86% of BMP value
  - Ammonia = 1400 mg l<sup>-1</sup>, VFA < 100 mg l<sup>-1</sup>, pH 7.5
- Food waste
  - Specific biogas potential 0.695 m<sup>3</sup> kg<sup>-1</sup> VS<sub>added</sub>
  - Ammonia ≈ 4000 mg l<sup>-1</sup>, VFA up to 20000 mg l<sup>-1</sup>, pH 7.7
  - Rising VFA and severe foaming

#### VFA in 35-litre FW digester



#### **4-litre digester kinetic study**

- Experiment carried out in duplicate
- 425 days duration for BMW
- 329 days for food waste
- Used inoculum from 35-litre digesters
- Sequential raising of loading rate
- Assessed volumetric methane production and digester stability parameters

#### **Results of 4-litre study**

- Food waste digesters failed after one retention time with pH < 6, methane concentration < 10%</li>
- Monitoring of VFA concentrations continued until day 329 by which time the accumulated VFA had degraded
- Loading on BMW digesters successfully increased to 4 kg VS l<sup>-1</sup> d<sup>-1</sup>
- Volumetric biogas production 2.1 m<sup>3</sup> m<sup>-3</sup> d<sup>-1</sup>
- VFA concentration less than 150 mg l<sup>-1</sup>
- TAN 1600 mg l<sup>-1</sup>, pH 7.4

#### **75-litre FW digester results**

- Started from fresh sewage sludge inoculum
- After 120 days VFA began to accumulate and reached 4000 mg l<sup>-</sup>
   <sup>1</sup> by day 270
- Changing VFA profile from predominantly acetic to predominantly propionic acid
- Performance parameters for pseudo steady state
  - SMP 0.425 STP m<sup>3</sup> kg<sup>-1</sup> Vs<sub>added</sub>
  - 86.5% VS converted to biogas,
  - 60.6% methane in biogas,
  - pH rising to 8.1
  - TAN rising to 4900 mg l<sup>-1</sup>

#### **Stability and PTE**

Food waste digestate with high VFA levels showed high residual methane potential in BMP tests with sewage sludge inoculum

Food waste digestates were very low in PTE and physical contaminants

BMW digestate had a low residual methane potential

BMW digestate failed PAS110 criteria for PTE, and showed high levels of physical contamination

Digestate nutrient concentrations reflected those in the feedstock

#### Conclusions

Mechanically-sorted BMW

- BMW is a stable substrate for AD
- Because of its relatively low biodegradability it may also be suitable for 'dry' digestion systems as digester solids can reach 17% at high loadings
- Concentrations of certain potentially toxic elements exceeded the PAS 110 limit
- While this does not rule out land application for nonagricultural purposes, with the presence of plastics and other physical contaminants it limits the potential of the digestate as a high-value product.

#### **Conclusions continued**

Source-segregated food waste

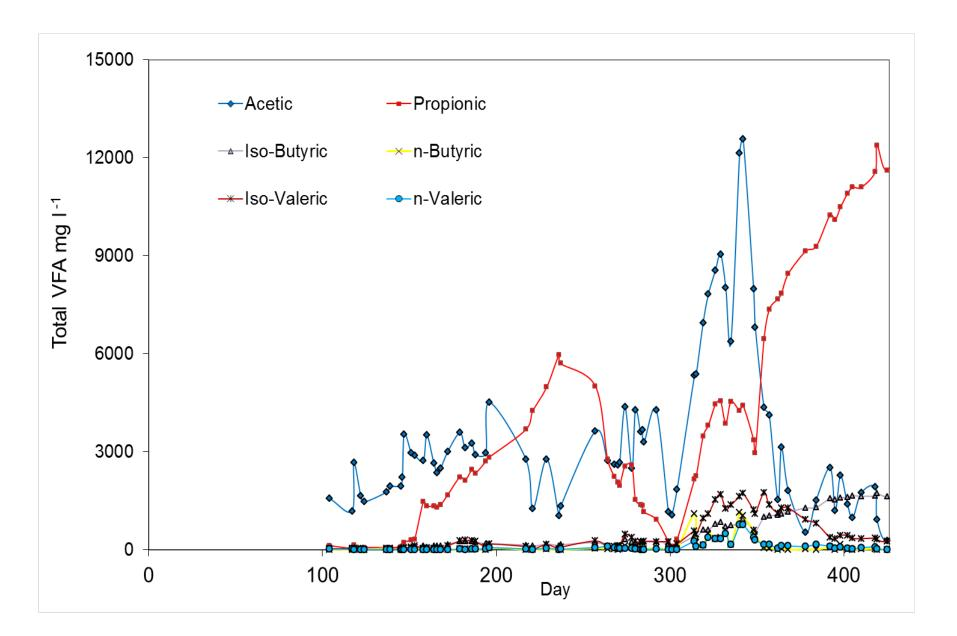
•Food waste has a very high specific methane yield

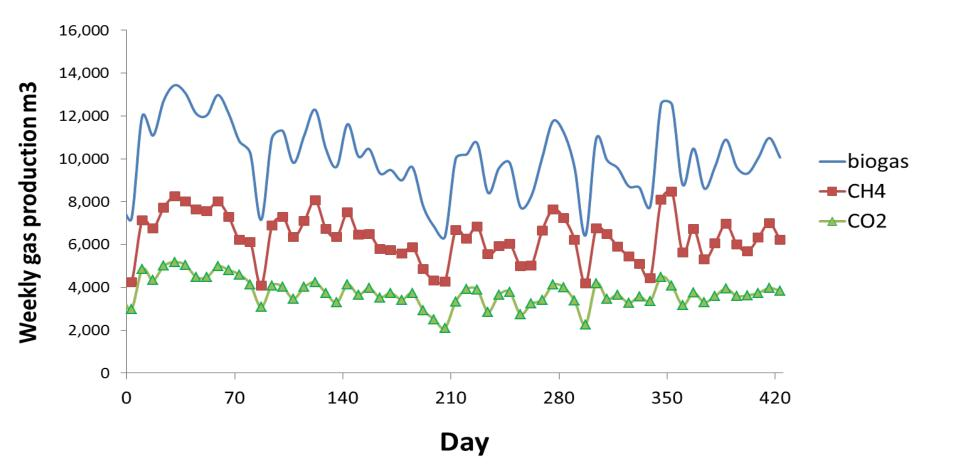
•The high nitrogen content results in high ammonia levels that lead to raised VFA concentrations in the digestate probably as a result of inhibiting the acetoclastic methanogens and thus restricting the metabolic pathways to methane production.

•In these conditions the organic loading may be limited: the maximum that could be achieved in this research was 2 kg VS m<sup>-3</sup> d<sup>-1</sup>.

#### **The Real World**

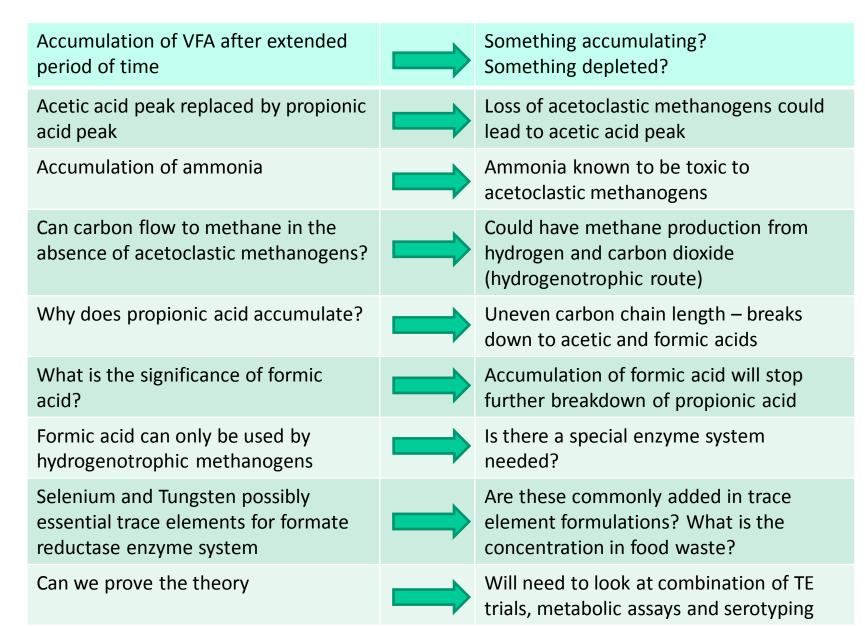






## Theory

#### Facts, speculation and interpretation



#### Solutions

- Manipulation of the methanogenic population by selective trace element addition so that it can function effectively by the hydrogenotrophic route without the accumulation of propionic acid
- Reduce the ammonia concentration in the digester so that the acetoclastic methanogenic route is compromised

# Trace element supplementation for stable food waste digestion

#### Research aim

To optimise a trace element supplementation strategy

- Identify essential trace elements for stable food waste digestion
- Determine the optimal trace element supplementation strength

#### Research approaches

- Batch flask trials for screening purpose
- Semi-continuous digester operation to monitor the long-term effect
  Key parameters
- Trace elements (TE) concentrations
- > Volatile fatty acids (VFA) concentrations (e.g. acetic acid and propionic acid)

#### **Batch screening tests**

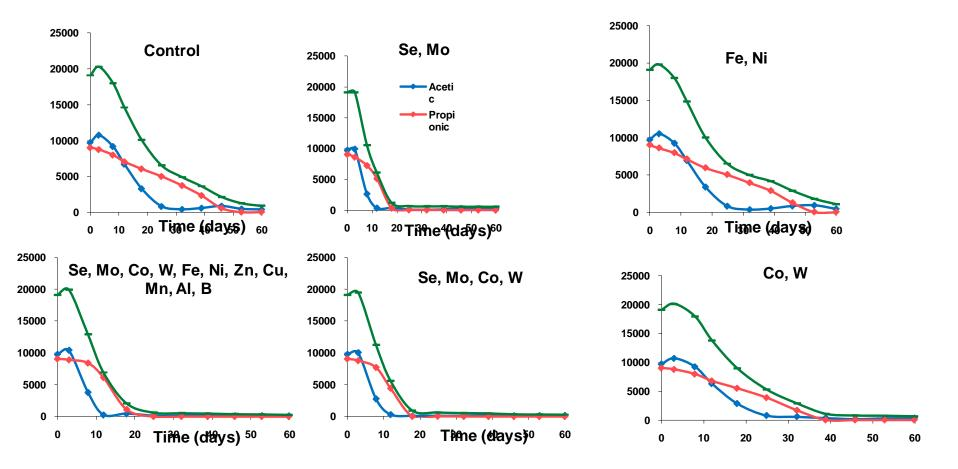




#### **Fractional factorial design**

Run	Pattern	Со	Ni	Мо	Se	Fe	W	Zn	Cu	Mn	Al	В
1		-	-	-	-	-	-	-	-	-	-	-
2		-	-	-	Se	Fe	W	-	-	-	-	-
3	+++	-	-	Mo	-	Fe	W	-	-	-	-	-
4	++	-	-	Mo	Se	-	-	-	-	-	-	-
5	-++	-	Ni	-	-	Fe	-	-	-	-	-	-
6	-+-+	-	Ni	-	Se	-	W	-	-	-	-	-
7	-+++	-	Ni	Mo	-	-	W	-	-	-	-	-
8	-++++	-	Ni	Mo	Se	Fe	-	-	-	-	-	-
9	+	Со	-	-	-	-	W	-	-	-	-	-
10	+++	Со	-	-	Se	Fe	-	-	-	-	-	-
11	+-+-+	Со	-	Mo	-	Fe	-	-	-	-	-	-
12	+-++-+	Со	-	Mo	Se	-	W	-	-	-	-	-
13	++++	Со	Ni	-	-	Fe	W	-	-	-	-	-
14	++-+	Со	Ni	-	Se	-	-	-	-	-	-	-
15	+++	Со	Ni	Mo	-	-	-	-	-	-	-	-
16	+++++	Со	Ni	Mo	Se	Fe	W	-	-	-	-	-
17	++++++	Со	Ni	Mo	Se	Fe	W	Zn	-	-	-	-
18	++++++++	Со	Ni	Mo	Se	Fe	W	ZN	Cu	Mn	-	-
19	+++++++++++++++++++++++++++++++++++++++	Со	Ni	Mo	Se	Fe	W	Zn	Cu	Mn	Al	В

#### Acetic and Propionic acids degradation profiles



Time (days)

#### **Essential trace elements for food waste digestion**

Tier	Trace element Compound		Dosing strength (g tonne <sup>-1</sup> )
1 <sup>st</sup>	Selenium (Se)	Na <sub>2</sub> SeO <sub>3</sub>	0.2
	Molybdenum (Mo)	(NH₄) <sub>6</sub> Mo <sub>7</sub> O <sub>24</sub> ·4H <sub>2</sub> O	0.2
	Cobalt (Co)	CoCl₂·6H₂O	1.0
2 <sup>nd</sup>	Tungsten (W)	Na₂WO₄·2H₂O	0.2
3rd	Iron (Fe)	FeCl <sub>2</sub> ·4H <sub>2</sub> O	5.0
	Nickel (Ni)	NiCl₂ · 6H₂O	1.0
4 <sup>th</sup>	Zinc (Zn)	ZnCl <sub>2</sub>	0.2
	Copper (Cu)	CuCl₂·2H₂O	0.1
	Manganese (Mn)	MnCl₂ · 4H₂O	1.0
	Aluminium (Al)	AICI <sub>3</sub> · 6H <sub>2</sub> O	0.1
	Boron (B)	H <sub>3</sub> BO <sub>3</sub>	0.1

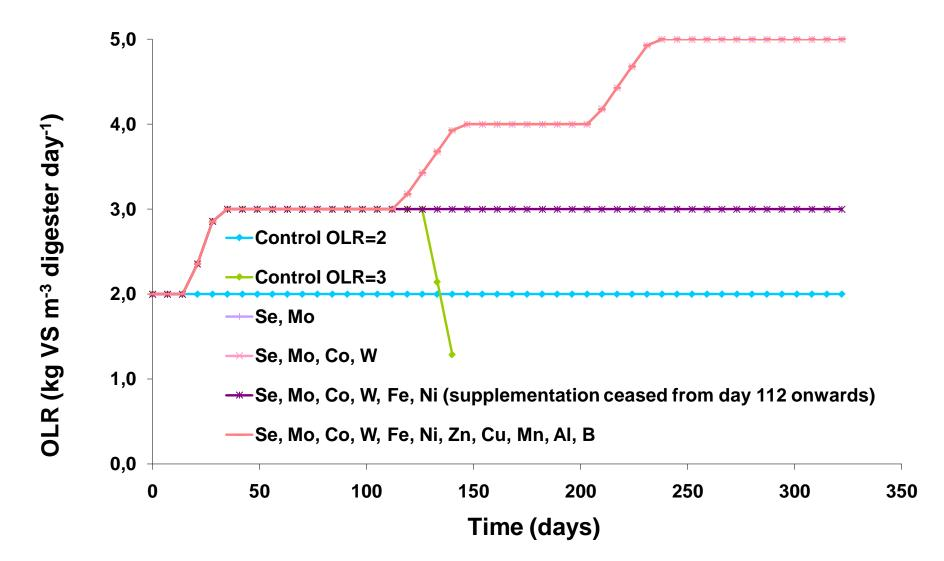
#### Semi-continuous anaerobic digestion trials



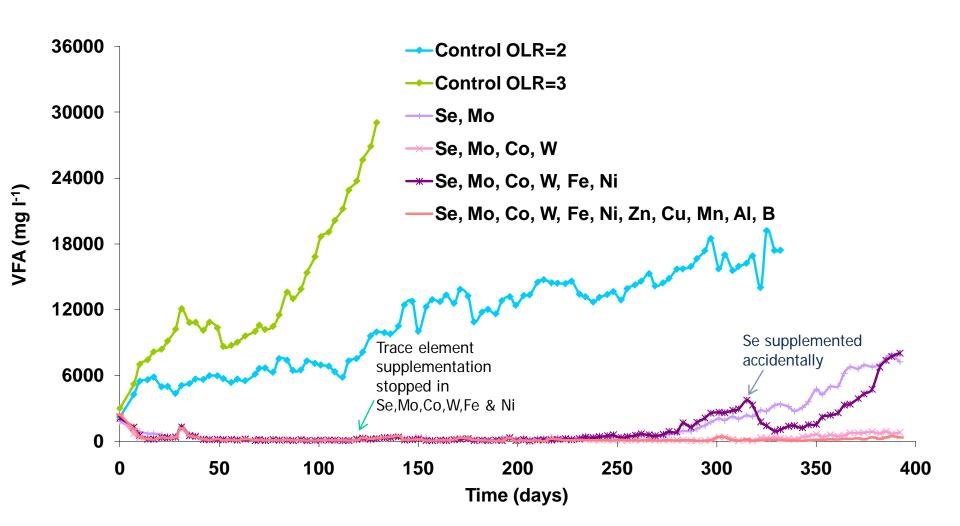
Supplemented with: •Trace element combinations •Single trace element

# Supplementation with combinations of trace elements

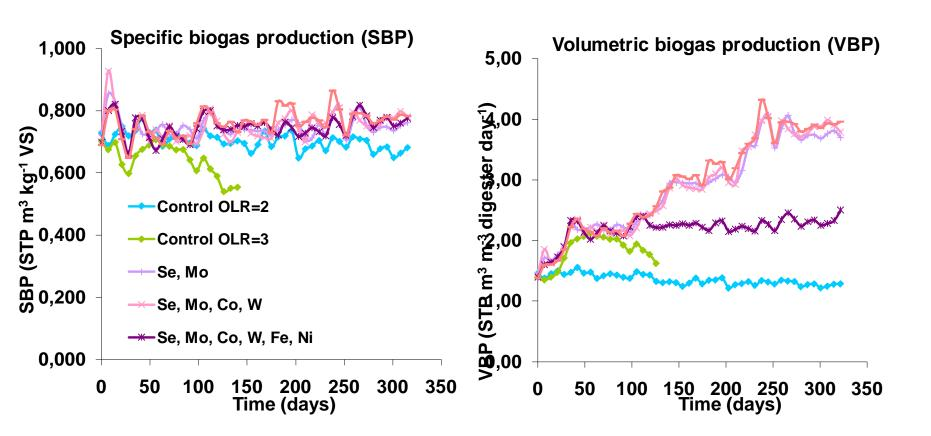
### **Organic loading rate (OLR)**



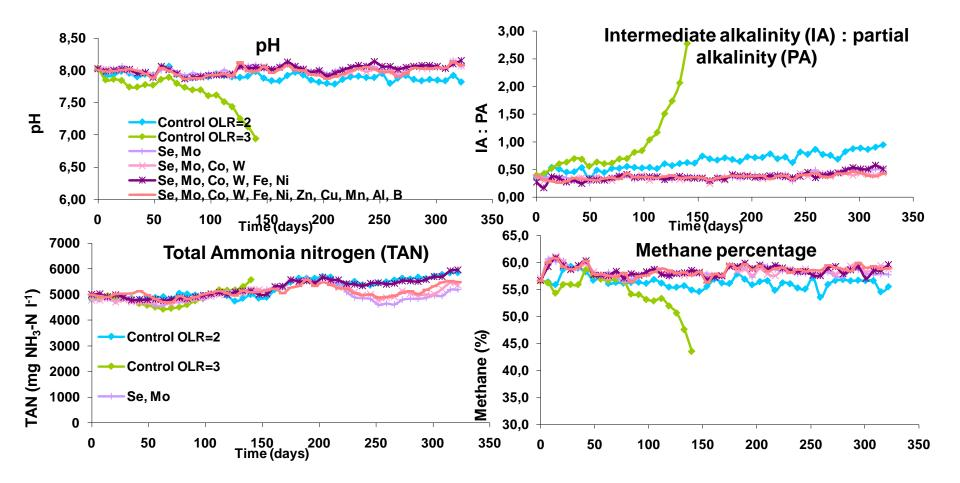
### Volatile fatty acids profiles



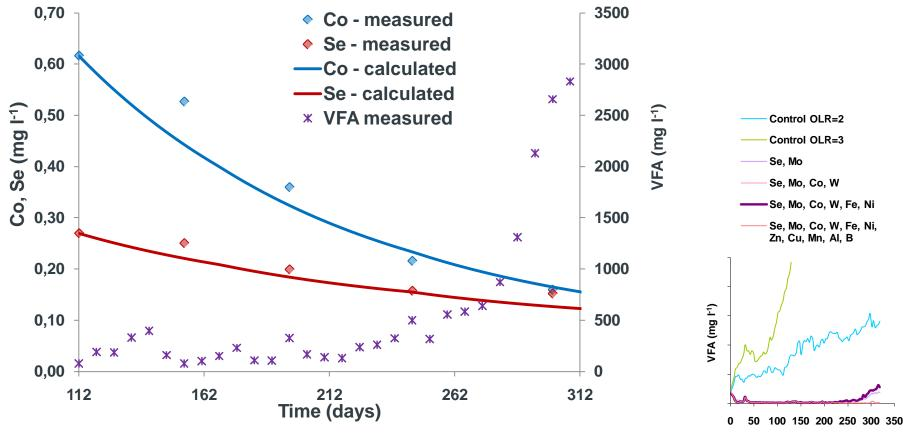
### **Digestion efficiency**



### **Other digester parameters**



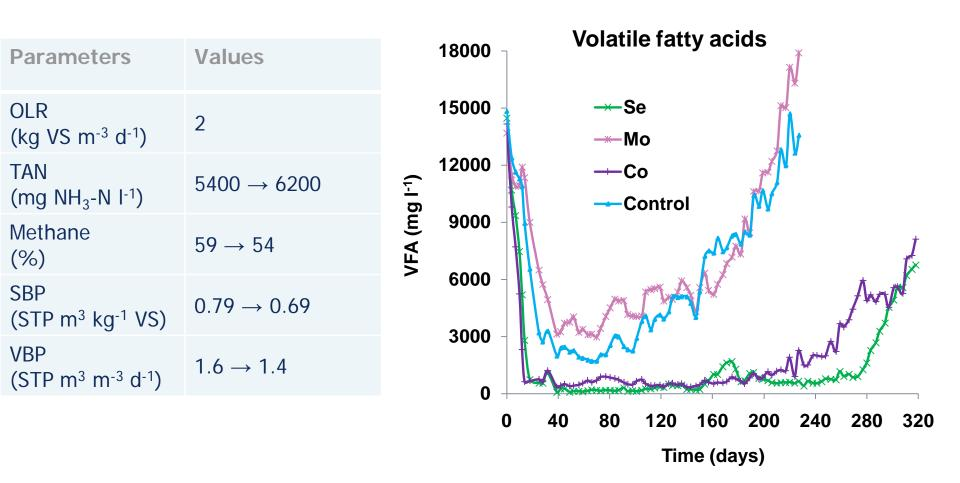
### Co and Se dilute-out curves - VFA profile



Time (days)

# Single trace element supplementation

### Recovery of digesters using Se, Mo, and Co



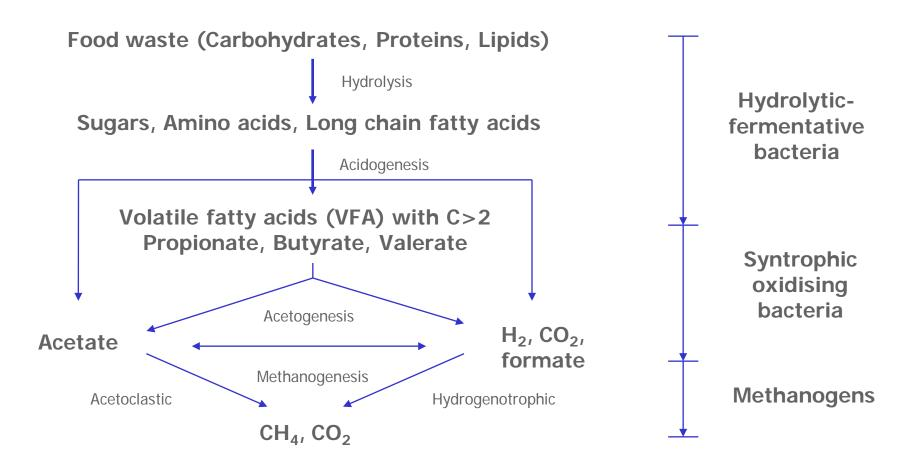
### TE required vs TE in the food waste

	Minimum requirement at a moderate loading rate	Hackney, London	Luton, South Bedfordshire	Ludlow, Shropshire
Со	0.22	0.090±0.049	0.017±0.002	<0.060
Se	0.16	0.10±0.08	0.28±0.14	< 0.07
TKN	-	8100	7400	8100


Unit: mg kg<sup>-1</sup> fresh matter

## Microbial community structure analysis

### **Anaerobic conversion process**



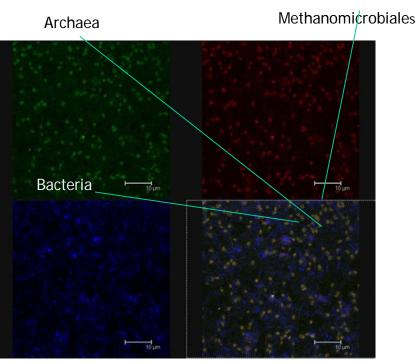
#### **Density gradient centrifugation – SEM images**



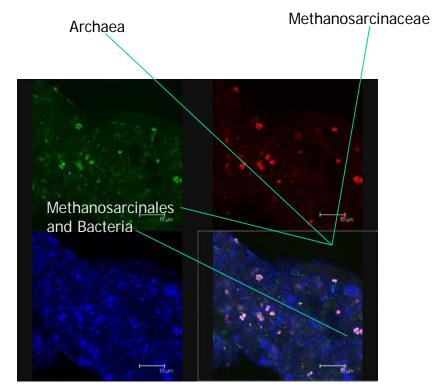
### **Classification of Methanogens**

Methanogen	Carbon source		
Order I. Methanobacteriales	CO <sub>2</sub> / H <sub>2</sub> and formate		
Order II. Methanococcales	$CO_2$ / $H_2$ and formate		
Order III. Methanomicrobiales	$CO_2$ / $H_2$ and formate		
Order IV. Methanosarcinales			
Family I. Methanosaetaceae	Acetate		
Family II. Methanosarcinaceae	Acetate		
	Methylated one-carbon		
	compounds		
	$CO_2$ / $H_2$ and formate		

### **FISH images**



*Methanomicrobiales* (food waste digestion)



n) *Methanosarcinaceae* (vegetable waste digestion)

<b>Probe name</b>	Target group	Probe sequence (5'-3')	Fluorescent dye	Fluorescent colour	Formamide (%)
EUB338	Bacteria	GCTGCCTCCCGTAGGAGT	Cy5	blue	20~50
ARC915	Archaea	GTGCTCCCCCGCCAATTCCT	6-Fam	green	20~50
MG1200	Methanomicrobiales	CGGATAATTCGGGGGCATGCTG	Cy3	red	20
MS1414	Methanosarcinaceae	CTCACCCATACCTCACTCGGG	Cy3	red	50
MSMX860	Methanosarcinales	GGCTCGCTTCACGGCTTCCCT	Cy5	blue	45

### Conclusions

### **Trace elements**

- Selenium and cobalt are the key trace elements needed for the long-term stability of food waste digesters, but are likely to be lacking in the food waste;
- The minimum concentrations recommended in food waste digesters for selenium, cobalt are around 0.16, 0.22 mg l<sup>-1</sup> respectively, when running at a moderate organic loading rate;
- A total selenium concentration greater than 1.5 mg l<sup>-1</sup> is likely to be toxic to the microbial consortium in the digester;
- Food waste is likely to have sufficient AI, B, Cu, Fe, Mn, and Zn. We are still not sure about Ni, Mo and W

### **Digester operation**

 Following proper trace element supplementation strategy, food waste digesters can be operated stably with low VFA concentrations at an organic loading rate of 5 kg VS m<sup>-3</sup> d<sup>-1</sup> with a volumetric biogas production of 3.8 STP m<sup>3</sup> m<sup>-3</sup> d<sup>-1</sup> and specific biogas production of 0.76 STP m<sup>3</sup> kg<sup>-1</sup> VS

 Prevention of VFA accumulation in the digester by trace element supplementation is necessary, as recovery of a severely VFA-laden digester is not a rapid process even when supplements are added.

### Thank you